

SPECIFICATION FOR APPROVAL

Customer.	
Description.	
Part No	_ REV
Delta Model No. <u>ASB0412HHA-AF00</u>	REV
Sample Issue No	
Sample Issue Date. JAN.20 2016	

PLEASE SEND ONE COPY OF THIS SPECIFICATION BACK AFTER YOU SIGNED APPROVAL FOR PRODUCTION PRE-ARRANGMENT. APPROVED BY: DATE :

DELTA ELECTRONICS, INC. TAOYUAN PLANT 252, SHANG YING ROAD, KUEI SAN INDUSTRIAL ZONE TAOYUAN SHIEN, TAIWAN, R.O.C. TEL:886-(0)3-3591968 FAX:886-(0)3-3591991

DELTA ELECTRONICS, INC. 252, SHANG YING ROAD, KUEI SAN TAOYUAN HSIEN 333, TAIWAN, R. O. C.

TEL : 886-(0)3-3591968

FAX : 886-(0)3-3591991

SPECIFICATION FOR APPROVAL

Customer:				
Description:	DC FAN			
Customer P/N:	REV:			
Delta Model NO.:	ASB0412HHA-AF00 Delta safety model NO.: ASB0412HHA-A			
Sample Rev:	03 Issue NO:			
Sample Issue Date:	Quantity:			

1. SCOPE:

THIS SPECIFICATION DEFINES THE ELECTRICAL AND MECHANICAL CHARACTERISTICS OF THE DC BRUSHLESS AXIAL FLOW FAN. THE FAN MOTOR IS WITH SINGLE PHASES AND FOUR POLES.

2. CHARACTERS:

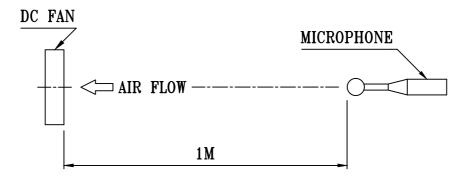
ITEM	DESCRIPTION			
RATED VOLTAGE	12 VDC			
OPERATION VOLTAGE	7.0 - 13.8 VDC			
INPUT CURRENT	0.06 (MAX. 0.12) A			
	SAFETY CURRENT ON LABEL : 0.12A			
INPUT POWER	0.72 (MAX. 1.44) W			
SPEED	7000 R.P.M.			
MAX. AIR FLOW (AT ZERO STATIC PRESSURE)	0.231 (MIN. 0.196) M ³ /MIN. 8.154 (MIN. 6.930) CFM			
MAX. AIR PRESSURE (AT ZERO AIRFLOW)	4.831 (MIN. 3.490) mmH ₂ 0 0.190 (MIN. 0.137) inchH ₂ 0			
ACOUSTICAL NOISE (AVG.)	29.5 (MAX. 34.0) dB-A			
INSULATION TYPE	UL: CLASS A			

DELTA MODEL: ASB0412HHA-AF00

10 MEG OHM MIN. AT 500 VDC (BETWEEN FRAME AND (+) TERMINAL)
5 mA MAX. AT 500 VAC 50/60 Hz ONE MINUTE, (BETWEEN FRAME AND (+) TERMINAL)
OPEN TYPE
30,000 HOURS CONTINUOUS OPERATION AT 40 °C WITH 15 ~ 65 %RH.
CLOCKWISE VIEW FROM NAME PLATE SIDE
THE CURRENT WILL SHUT DOWN WHEN LOCKING ROTOR.
UL 1007 -F- AWG #28 BLACK WIRE NEGATIVE(-) RED WIRE POSITIVE(+) BLUE WIRE FREQUENCY(-F00)

NOTES: 1. ALL READINGS ARE MEASURED AFTER STABLY WARMING UP THROUGH 10 MINUTES.

- 2. STANDARD AIR PROPERTY IS AIR AT (Td) 25°C TEMPERATURE, (RH) 65% RELATIVE HUMIDITY, AND (Pb) 760 mmHg BAROMETRIC PRESSURE.
- 3. THE VALUES WRITTEN IN PARENS, (), ARE LIMITED SPEC.
- 4. ACOUSTICAL NOISE MEASURING CONDITION:



NOISE IS MEASURED AT RATED VOLTAGE IN FREE AIR IN ANECHOIC CHAMBER WITH B & K SOUND LEVEL METER WITH MICROPHONE AT A DISTANCE OF ONE METER FROM THE FAN INTAKE.

A00

DELTA MODEL: ASB0412HHA-AF00

3. MECHANICAL:

3-1.	DIMENSIONS SEE DIMENSIONS DRAWING
3-2.	FRAME PLASTIC UL: 94V-0
3-3.	IMPELLER PLASTIC UL: 94V-0
3-4.	BEARING SYSTEM SLEEVE BEARING
3-5.	WEIGHT 13.5 GRAMS (REF.)

4. ENVIRONMENTAL:

4-1.	OPERATING TEMPERATURE	-10	T0	+7	70 I	DEG	REE	C
4-2.	STORAGE TEMPERATURE	-40	TO	+7	75 I	DEGI	REE	C
4-3.	OPERATING HUMIDITY			5	TO	90	%	RH
4-4.	STORAGE HUMIDITY			5	TO	95	%	RH

5. PROTECTION:

5-1. LOCKED ROTOR PROTECTION

IMPEDANCE OF MOTOR WINDING PROTECTS MOTOR FROM FIRE IN 96 HOURS OF LOCKED ROTOR CONDITION AT THE RATED VOLTAGE.

5-2. POLARITY PROTECTION

BE CAPABLE OF WITHSTANDING IF REVERSE CONNECTION FOR POSITIVE AND NEGATIVE LEADS.

6. RE OZONE DEPLETING SUBSTANCES:

6-1. NO CONTAINING PBBs, PBBOs, CFCs, PBBEs, PBDPEs AND HCFCs.

7. PRODUCTION LOCATION

7-1. PRODUCTS WILL BE PRODUCED IN CHINA OR THAILAND .

DELTA MODEL: ASB0412HHA-A F00

8. BASIC RELIABILITY REQUIREMENT:

8-1. THERMAL CYCLING HIGH TEMPERATURE: -40°C HIGH TEMPERATURE: +80°C SOAK TIME: 30 MINUTES TRANSITION TIME < 5 MINUTES DUTY CYCLES: 5

- 8-2. HUMIDITY EXPOSURE TEMPERATURE: +25°C ~ +65°C HUMIDITY: 90-98% RH @ +65°C FOR 4 HOURS/CYCLE POWER: NON-OPERATING TEST TIME: 168 HOURS
- 8-3. VIBRATION TEMPERATURE: +25°C ORIENTATION: X, Y, Z POWER: NON-OPERATING VIBRATION LEVEL: OVERALL gRMS=3.2

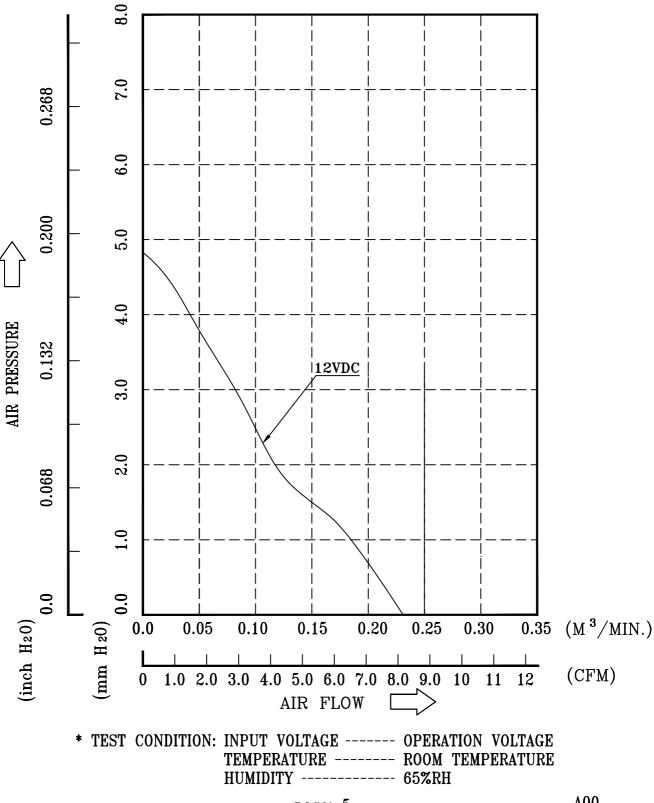
FREQUENCY(Hz)	PSD(G ² /Hz)
10	0.040
20	0.100
40	0.100
800	0.002
1000	0.002

TEST TIME: 2 HOURS ON EACH ORIENTATION

- 8-4. MECHANICAL TEMPERATURE: +20°C SHOCK ORIENTATION: X, Y, Z POWER: NON-OPERATING ACCELERATION: 20 G MIN. PULSE: 11 ms HALF-SINE WAVE NUMBER OF SHOCKS: 5 SHOCKS FOR EACH DIRECTION
- 8-5. LIFE TEMPERATURE: MAX, OPERATING TEMPERATURE POWER: OPERATING DURATION: 1000 HOURS MIN.

DELTA MODEL: ASB0412HHA-AF00

9. P & Q CURVE:

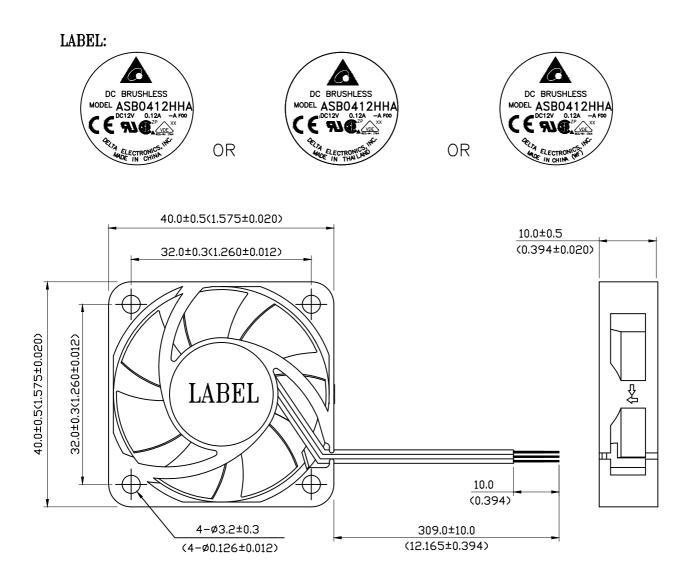


page: 5

A00

DELTA MODEL: ASB0412HHA-AF00

10. DIMENSION DRAWING:



UNIT:mm(INCH)

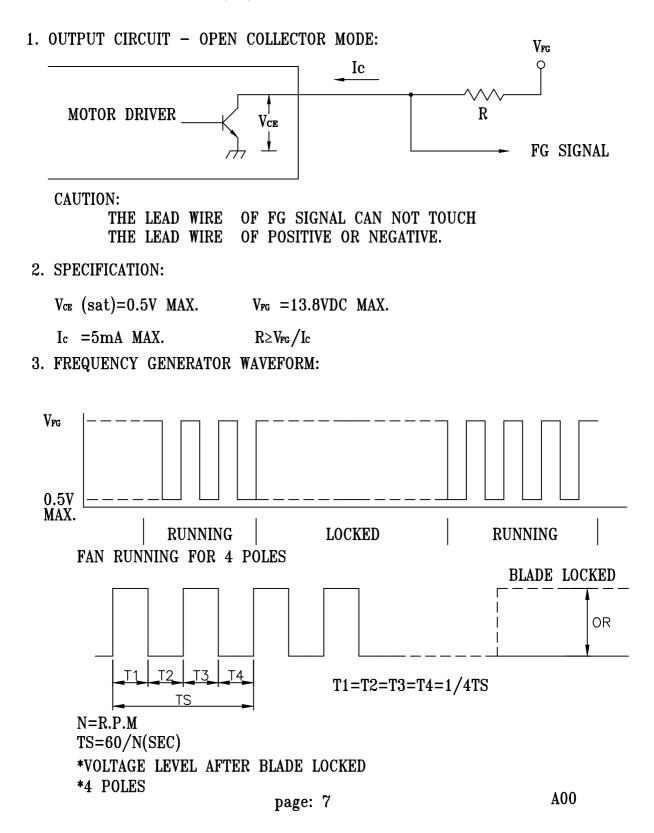
NOTES: 1. THIS PRODUCT IS RoHS COMPLIANT 2. UL 1007 -F- AWG #28 BLACK WIRE NEGATIVE(-) RED WIRE POSITIVE(+) BLUE WIRE FREQUENCY(-F00)

page: 6

A00

PART NO:			
DELTA MODEL:	ASB0412HHA-AF00	 	

11. FREQUENCY GENERATOR (FG) SINGAL:





Application Notice

- **1.** Delta will not guarantee the performance of the products if the application condition falls outside the parameters set forth in the specification.
- 2. A written request should be submitted to Delta prior to approval if deviation from this specification is required.
- 3. Please exercise caution when handling fans. Damage may be caused when pressure is applied to the impeller, if the fans are handled by the lead wires, or if the fan was hard-dropped to the production floor.
- 4. Except as pertains to some special designs, there is no guarantee that the products will be free from any such safety problems or failures as caused by the introduction of powder, droplets of water or encroachment of insect into the hub.
- 5. The above-mentioned conditions are representative of some unique examples and viewed as the first point of reference prior to all other information.
- 6. It is very important to establish the correct polarity before connecting the fan to the power source. Positive (+) and Negative (-). Damage may be caused to the fans if connection is with reverse polarity, if there is no foolproof method to protect against such error specifically mentioned in this spec.
- 7. Delta fans without special protection are not suitable where any corrosive fluids are introduced to their environment.
- 8. Please ensure all fans are stored according to the storage temperature limits specified. Do not store fans in a high humidity environment. We highly recommend performance testing is conducted before shipping, if the fans have been stored over 6 months.
- 9. Not all fans are provided with the Lock Rotor Protection feature. If you impair the rotation of the impeller for the fans that do not have this function, the performance of those fans will lead to failure.
- 10. Please be cautious when mounting the fan. Incorrect mounting of fans may cause excess resonance, vibration and subsequent noise.
- 11. It is important to consider safety when testing the fans. A suitable fan guard should be fitted to the fan to guard against any potential for personal injury.
- 12. Except where specifically stated, all tests are carried out at room (ambient) temperature and relative humidity conditions of 25°C, 65% RH. The test value is only for fan performance itself.
- 13. Be certain to connect an " 4.7μ F or greater" capacitor to the fan externally when the application calls for using multiple fans in parallel, to avoid any unstable power.